

MINI EXCAVATOR | 8026 CTS

Operating weight: 2867kg (63211b) Net engine power: 16.5kW (22.1hp)



MINI BUT MIGHTY.

NO ONE KNOWS BETTER THAN JCB HOW TO BUILD A ROBUST EXCAVATOR. THE 8026 CTS IS THE PRODUCT OF OUR VAST EXPERIENCE AND KNOW-HOW IN THIS SECTOR. TROUBLE-FREE, SOLID AS A ROCK, BUILT TO LAST. IT MAY BE MINI, BUT IT'S MIGHTY.

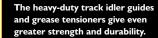
High-strength undercarriage.

1 The 8026's high-quality 250mm wide tracks with interlocking links perform in the most arduous applications.

High-strength track legs boast three-piece fabrication to maximise rigidity and improve track retention. Chamfered edges reduce spoil retention and make the undercarriage easier to clean. The 8026 open-centre track frame design also prevents the build up of spoil.

• Our new undercarriage features a top mounted roller enhancing track durability.

Box section dozer arms provide ultimate strength and robustness for all dozer duties.





Emilian State





28026cm

Reliable and robust.

The 8026 features colour coded hydraulic hoses for quick hose identification and boasts the latest industry technology "O-Ring Face Seal" (ORFS) hydraulic fittings providing excellent sealing capabilities.

• Our strong boom cylinder guard gives maximum protection in all applications.

Z The 8026's new cast tread plate helps to prevent paint damage when accessing the cab.

 Recessed bonnets and doors and a robust rear cast counterweight provide extra damage protection.

Built to last.

JCB state-of-the-art manufacturing is focused 100% on build quality, reliability and durability to maximise service life and machine uptime.

Our in-house paint process guarantees quality and lasting protection.











PRODUCTIVITY REACHES NEW HEIGHTS.

THE OUT-AND-OUT CLASS LEADER WHEN IT COMES TO LIFTING AND STABILITY, COMBINED WITH HIGH TRACTIVE **EFFORT, TRACKING SPEED AND PUSHING POWER. THE 8026 CTS** TAKES MINI EXCAVATOR PRODUCTIVITY TO NEW HEIGHTS.





Higher, further, deeper.

Our Maxi-lift dozer ram allows extra lift height even when the dipper is at maximum reach. It also gives excellent load hold performance.

2 82% better lift capacity over the tracks (at maximum reach @ ground level) compared to the ZTS due to the machine's realigned centre of gravity and extra 470mm tailswing.

Tractive effort and manoeuvrability.

The 8026 boasts 12% greater tractive effort than its closest rival with the added benefit of improved spin turn.

3 Auto kickdown motors sense changes in terrain to maximise travel speed and tractive effort. This improves productivity, reduces operator fatigue and increases tracking speed to 5kph for faster cycle times.

Light enough to tow behind a 3500kg towing capacity vehicle, the 8026 can be towed wherever you need it.*

*Depending on local regulations/machine specification, trailer and attachment configurations.

The 8026 boasts new dig-end geometry for superior excavation







PRODUCTIVITY REACHES NEW HEIGHTS







Our new hydraulic block valve allows you to travel in a straight line at the same time as selecting excavator functions, increasing productivity.

Power, performance and stability.

At the heart of the 8026 is a 18.4kW (gross) Tier III engine developing high torque of 96kN at 1800rpm for ultimate performance and efficiency.

• A solid, stable work platform improves productivity, versatility and operator confidence.

E Impressive bucket and dipper tearout performance (23kN and 17kN respectively) coupled with fast cycle times resulting in more done, more quickly.

Superior boom geometry and bucket rotation gives improved soil retention and the ability to dig right up to the dozer.

Versatility.

A new handheld tool circuit option means that the 8026 can power a wide range of JCB hydraulic tools; from breakers and drills, to pumps and cutters.

26% more auxiliary flow than the competition provides the ultimate in attachment power.

The bucket-to-grab changeover option switches oil flow from the bucket cylinder to an additional set of quick-release auxiliary connectors, extending versatility to specialised attachments, such as hanging rotating grapples.















DESIGNED TO MAKE LIFE EASIER.

MAKING LIFE EASIER MEANS PUTTING THE OPERATOR FIRST. THE 8026 CTS GIVES PRECISION CONTROL IN A SAFE, COMFORTABLE ENVIRONMENT. SERVICING IS QUICK AND SIMPLE AND THE MACHINE IS PROTECTED AGAINST DAMAGE AND THEFT, REDUCING DOWNTIME.

Precision control.

• The 8026 has a two-speed tracking button on the dozer lever that is easy and intuitive to use.

Our electro-proportional auxiliary thumb control option on the right-hand joystick puts precision control of hydraulic attachments at your fingertips.

The new hydraulic system results in smooth, controlled, precise and balanced operation of excavator functions via the low effort oil pilot operated servo joysticks.





Comfort and visibility.


Large lockable toolbox provides a clutter free working area.

Large spacious operator environment with
 50mm extra legroom – compared to ZTS models.

5 Foldable tracking pedals keep the floor area clutter free and simplify cab cleaning and access.

E Large glass areas and low bonnet profile give excellent all-round visibility, including the front right-hand track. It also means the 8026 doesn't need mirrors to meet EU regulations.





((()

JCB

Tinted cab glass as standard, which reflects 30% of the sun's energy, increases operator comfort.

The short, pitched tracks engage every tooth on the sprocket for less vibration and noise, and a far smoother ride.









Maintenance made easy.

The new hydraulic valve block is easily accessed beneath the side-opening bonnet. All hoses are colour coded for quick and easy identification in the event of accidental damage.

■ The 8026's hinged cast tread plate gives simple battery access – just use a coin or screwdriver to unlock.

Pin end greasing makes lubricating the dig end quick and easy.

10 A large 56-litre fuel tank reduces downtime and increases productivity (40% more fuel capacity than ZTS models).

Safe and sound.

All 8026 services, including tracking and dozer, are isolated when the control pod is raised.

11 The optional JCB impact protection front screen shields the operator from flying debris when using breakers.

A hose-burst check valve option sets off an alarm when the safe working load is to be exceeded.

12 A Thatcham approved* immobiliser means that insurance rates can be reduced by up to 40%.

13 Optional boom and cab worklight guards for maximum protection in hazardous applications.

*UK only







LIVELINK, WORK SMARTER.

JCB LIVELINK IS AN INNOVATIVE SOFTWARE SYSTEM THAT LETS YOU MONITOR AND MANAGE YOUR MACHINES REMOTELY – ONLINE, BY EMAIL OR BY MOBILE PHONE. LIVELINK GIVES YOU ACCESS TO A WHOLE HOST OF USEFUL DATA, INCLUDING MACHINE ALERTS, SERVICE DATA AND EVENT HISTORY INFORMATION. ALL YOUR MACHINE INFORMATION IS HANDLED AT A SECURE DATA CENTRE FOR YOUR PEACE OF MIND.

Maintenance benefits

JCB LiveLink makes it easy to manage machine maintenance. Accurate hours monitoring and service alerts improve maintenance planning, and real-time location data helps you manage your fleet. You'll also have access to critical machine alerts and maintenance history records.



Productivity and cost benefits

Machine location information can improve fleet efficiency and you may even enjoy reduced insurance costs courtesy of the added security that LiveLink brings.

Note : Please consult your local dealer for Livelink availability







Security benefits

Keep your machine operating safely with JCB Livelink. Real-time geofencing alerts tell you when machines move out of predetermined operating zones, and real-time curfew alerts inform you if machines are being used when they're not supposed to be. Real time location information helps you store your machines in the safest places.



VALUE ADDED.

JCB'S WORLDWIDE CUSTOMER SUPPORT IS FIRST CLASS. WHATEVER YOU NEED AND WHEREVER YOU ARE, WE'LL BE AVAILABLE QUICKLY AND EFFICIENTLY TO HELP MAKE SURE YOUR MACHINERY IS PERFORMING TO ITS FULL POTENTIAL.



• Our Technical Support Service provides instant access to factory expertise, day or night, while our Finance and Insurance teams are always on hand to provide fast, flexible, competitive quotes.

ICB Assetcare offers comprehensive extended warranties and service agreements, as well as service-only or repair and maintenance contracts. Irrespective of what you opt for, our Maintenance teams around the world charge competitive labour rates, and offer non-obligation quotations as well as fast, efficient insurance repair work.



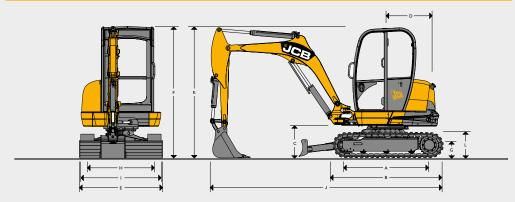
The global network of JCB Parts Centres is another model of efficiency; with 16 regional bases, we can deliver around 95% of all parts anywhere in the world within 24 hours. Our genuine JCB parts are designed to work in perfect harmony with your machine for optimum performance and productivity.

Manufacturing Facilities
Dealers

Parts Distribution Centres



STATIC DIMENSIONS



| Mad | chine model | | 8026 CTS |
|-----|---------------------------------|----|----------|
| А | Sprocket idler centres | mm | 1440 |
| В | Undercarriage overall length | mm | 1870 |
| С | Kingpost clearance | mm | 528 |
| D | Tailswing radius | mm | 1220 |
| Е | Overall width of superstructure | mm | 1550 |
| F | Height over cab | mm | 2400 |
| G | Ground clearance | mm | 270 |
| Н | Track gauge | mm | 1252 |
| I. | Width over tracks | mm | 1502 |
| J | Transport length | mm | 4080 |
| К | Transport height | mm | 2400 |
| L | Track height | mm | 455 |

| ENGINE | | |
|---------------|--------------------|----------------|
| Model | | 403D-I5 Tier 3 |
| Fuel | | Diesel |
| Cooling | | Water cooled |
| Gross power | kW (hp) @ 2100 rpm | 18.4 (24.7) |
| Nett power | kW (hp) @ 2100 rpm | 16.5 (22.1) |
| Gross torque | Nm @ 1800 rpm | 96 |
| Nett torque | Nm @ 1800 rpm | 90.4 |
| Displacement | CC | 1496 |
| Gradeability | degrees | 36 |
| Starter motor | kW (hp) | 2 (2.68) |
| Battery | volt/Ah | 12/75 |
| Alternator | amps | 65 |

UNDERCARRIAGE No. of bottom rollers 3 250 Track width mm 0.40 Ground bearing pressure kg/cm² Ground clearance mm 270 Track tensioning Grease Travel speed – low 2.5 kph 4.9 Travel speed – high kph Tractive effort kΝ 25

| HYDRAULIC SYSTEM | | |
|-----------------------------|--------|---------------------|
| Pump | | 2 Variable & Gear |
| Nominal output @ 2250 rpm | lpm | 96 |
| Excavator/track main relief | bar | 235 |
| Slew main relief | bar | 190 |
| Auxiliary hydraulic flow | litres | 59 |
| Hydraulic motors | | Piston |

WORKING RANGE





| | Boom length | mm | 2130 |
|---|---|---------|------|
| | Dipper length | mm | 1300 |
| А | Maximum digging reach | mm | 4770 |
| В | Maximum digging reach on ground | mm | 4660 |
| С | Maximum digging depth – dozer up | mm | 2740 |
| | Maximum digging depth – dozer down | mm | 3050 |
| D | Maximum digging height | mm | 4495 |
| Е | Maximum dump height | mm | 3220 |
| F | Maximum height to dipper nose pivot pin | mm | 3830 |
| G | Maximum vertical wallcut depth | mm | 2080 |
| Н | Minimum front swing radius (no offset) | mm | 2045 |
| | Minimum front swing radius (fully offset) | mm | 1870 |
| 1 | Boom swing left | degrees | 45 |
| J | Boom swing right | degrees | 60 |
| | Bucket rotation | degrees | 189 |
| | Dipper rotation | degrees | 119 |
| | Bucket tearout | kN | 23 |
| | Dipper tearout | kN | 17 |
| | Slew speed | rpm | 9.6 |

| LIFT CAPACITIES - Standard dozer, 250mm rubber tracks, 1300mm dipper, no bucket. | | | | | | | | | | | | | | | | |
|--|------------------------|------------|------|----------------|------------|-----------|----------|------------|-----|----------|------------|-----|---------------------------|------------|-----|------|
| | Reach from slew centre | | | | | | | | | | | | | | | |
| Load Point | ad Point 2.5m | | | | 3.0m | | | 3.5m | | | 4.0m | | Capacity at maximum reach | | | |
| | Ē | | | - D | e-D | <u>] </u> | ÷ | e-D | | ÷ | e-D | ļ | | e-D | ļ | |
| Height | Dozer up | Dozer down | | Dozer up | Dozer down | | Dozer up | Dozer down | | Dozer up | Dozer down | | Dozer up | Dozer down | | |
| m | kg | kg | kg | kg | kg | kg | kg | kg | kg | kg | kg | kg | kg | kg | kg | mm |
| 2 | 588* | 588* | 588* | 584* | 584* | 584* | 594* | 594* | 458 | - | - | - | 424 | 614* | 394 | 3900 |
| 1.5 | 778* | 778* | 778* | 689* | 689* | 689* | 494* | 646* | 452 | 389 | 637* | 371 | 389 | 637* | 371 | 4000 |
| L | 786 | 1005* | 718 | 586 | 806* | 543 | 482 | 713* | 439 | 388 | 660* | 365 | 388 | 660* | 365 | 4000 |
| 0.5 | 752 | 1142* | 696 | 596 | 918* | 542 | 464 | 769* | 437 | 381 | 689* | 369 | 381 | 689* | 369 | 4000 |
| Ground Level | 742 | 1255* | 676 | 576 | 983* | 524 | 461 | 812* | 433 | - | - | - | 401 | 734* | 377 | 3900 |
| -0.5 | 695 | 1240* | 649 | 566 | 1002* | 515 | 465 | 801* | 428 | - | - | - | 437 | 754* | 405 | 3650 |
| -1 | 711 | 1179* | 649 | 566 | 940* | 524 | - | - | - | - | - | - | 475 | 787* | 453 | 3350 |

Lift capacity front and rear.

1. Lifting capacities are based on ISO 10567, that is: 75% of minimum tipping load or 87% of hydraulic lift capacity, whichever is the less. Lifting capacities marked* are based on hydraulic capacity.

2. Lift capacities assume that the machine is on firm, level ground and equipped with an approved lifting point.

3. A bucket must be fitted when lifting, the weight of this bucket must be deducted from the above lift capacities.

Lift capacity full circle.

4. Lift capacities may be limited by local regulations. Please refer to your dealer.

| OPERATOR ENVIRONMENT | | |
|----------------------|----|------|
| Cab/canopy height | mm | 1517 |
| Cab/canopy length | mm | 1205 |
| Cab/canopy width | mm | 980 |
| Door aperture width | mm | 532 |

Notes:

| SERVICE CAPACITIES | | |
|--------------------|--------|-----|
| Fuel tank | litres | 56 |
| Engine coolant | litres | 8.5 |
| Engine oil | litres | 4.5 |
| Hydraulic system | litres | 71 |
| Hydraulic tank | litres | 45 |

| EEC NOISE LEVELS (95/27/EC DYNAMIC) | | |
|-------------------------------------|----------|----|
| Cab / canopy external | dB (LwA) | 93 |
| Cab internal | dB (LpA) | 78 |


| MACHINE WEIGHTS | | |
|-------------------|----|-------|
| Operating weight* | kg | 2867 |
| With canopy | kg | - 100 |
| With steel tracks | kg | + 84 |

*Operating weight to ISO 6016 including cab, rubber tracks, standard dipper, 300mm bucket, full tanks and a 75kg operator.

 STANDARD EQUIPMENT
 ROPS & TOPS certified canopy, full audio/visual warning systems, slew travel lock, control isolator, internal lockable toolbox, 12v power socket, lifting points, 250mm short pitch rubber tracks, ISO servo controls, static seat, track pedals, boom ram protection, maxi-lift dozer blade, 1300mm dipper, auto kickdown track motors, in cab stowage facility, battery isolator (EU only).

 OPTIONAL EQUIPMENT
 ROPS & TOPS certified fully glazed cab (includes heater, interior light, foldback door, gas strut assisted front screen), suspension seat, 250mm steel tracks, electro-proportional thumb controlled auxiliary, dual pattern controls (ISO/SAE change-over), cab/canopy mounted worklights, single acting auxiliary circuit, double acting auxiliary circuit, engine fan guard, FOPS roof guard, mirror, toolkit, radio, biodegradeable hydraulic oil, fire extinguisher, sunblind (cab builds), battery isolator, Datatag (UK only), travel alarm, immobiliser, hose burst check valves on boom, dipper and dozer, bucket to grab changeover, I 100mm dipper, digging buckets (230mm to 600mm), 1000mm ditching/grading bucket, hydraulic breakers, earthdrill, mechanical quickhitch, hydraulic kerb-lifter, bushed king post.

| DOZER BLADE | | |
|---------------------------|---------|------|
| Max height (above ground) | mm | 333 |
| Dig depth (below ground) | mm | 405 |
| Approach angle | degrees | 31 |
| Width | mm | 1550 |
| Height | mm | 268 |
| Reach in front of tracks | mm | 342 |



ONE COMPANY, OVER 300 MACHINES.

Your nearest JCB dealer

MINI EXCAVATOR 8026 CTS

Operating weight: 2867kg (63211b) Net engine power: 16.5kW (22.1hp)

JCB Sales Limited, Rocester, Staffordshire, United Kingdom ST14 5JP. Tel: +44 (0)1889 590312 Email: salesinfo@jcb.com Download the very latest information on this product range at: www.jcb.com

©2009 JCB Sales. All rights reserved. No part of this publication may be reproduced, stored in a retrieval system, or transmitted in any form or by any other means, electronic, mechanical, photocopying or otherwise, without prior permission from JCB Sales. All references in this publication to operating weights, sizes, capacities and other performance measurements are provided for guidance only and may vary dependant upon the exact specification of machine. They should not therefore be relied upon in relation to suitability for a particular application. Guidance and advice should always be sought from your JCB Dealer. JCB reserves the right to change specifications without notice. Illustrations and specifications shown may include optional equipment and accessories. The JCB logo is a registered trademark of JC B antiord Exavators Ltd.



9999/5612 en-GB 06/18 Issue 3